



*All accessory pricing is based on being ordered with equipment effective JANUARY 1, 2024

SMALL APPLIANCE VENTLESS HOODS

☐ Removes smoke, grease-laden air, odors

- ☐ Special air capture hoods for different appliances
- ☐ Air recirculates through the base
- ☐ Minimal Assembly 120V



Note: All equipment to be used with SA Vents must be verified with factory



-	
-	10

SA VENTS

	<u>lectric/</u> echanical	<u>Dimensions</u>	<u>Capacity</u>	<u>Ship</u> <u>Weight</u>	<u>List Price</u>
12 5.	00 CFM 20V 5 Amps 50Watts	26"W x 31"D x 29 ³ / ₄ "H	Up to 150lbs 26"W x 20"D	180 lbs Must be shipped by common carrier	\$8100.00
Pali Plus 6" Top Height Extension				10 lbs	\$1232.00

SAV-G PALI UL, NSF, EPA 202(NFPA96)

	i
	l
•	

Electric/ Mechanical	<u>Dimensions</u>	<u>Capacity</u>	<u>Ship</u> <u>Weight</u>	<u>List Price</u>
500 CFM 120V 5.5 Amps 350Watts	26"W x 29"D x 29 ³ / ₄ "H	Up to 150lbs 26"W x 20"D	180 lbs Must be shipped by common carrier	\$8100.00
Mistral Plus Top Height and Depth Extension			10 lbs	\$1232.00

SAV-O MISTRAL UL, NSF, EPA 202(NFPA96)



SAV-U KONA UL, NSF

Electric/ Mechanical	<u>Dimensions</u>	<u>Capacity</u>	<u>Ship</u> <u>Weight</u>	<u>List Price</u>
500 CFM 120V 5.5 Amps 350Watts	26"W x 30 ¹ / ₂ "D x 29 ³ / ₄ "H	Up to 150lbs 26"W x 20"D	180 lbs Must be shipped by common carrier	\$8100.00

*Accessories for all models

• Extra Grease Filter	\$165.00
• Extra Particulate Filter	\$206.00
• Extra Carbon Filter	\$152.00
• Front Platform Extension (up to 4")	\$574.00
• Side Platform Extension (2)(up to 3" each)	\$1094.00
Pre-piped Ansul Fire System	Consult Factory
• 220V/50/60/1	Consult Factory



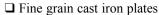
W.D.COLLEDGE CO.LTD

*All accessory pricing is based on being ordered with equipment

effective JANUARY 1, 2024

COMMERCIAL COUNTERTOP ELECTRIC EQUIPMENT

PANINI PRESSES



☐ Adjustable spring counterbalanced top ☐ Convenient front-drip tray and scraper

☐ Even heat distribution through top and bottom plates ☐ Rapid grilling of sandwiches, meat, fish and vegetables



		=	_		
<u>Model</u>	<u>Electric</u>	<u>Dimensions</u>	Work Surface	<u>Ship</u> Weight	<u>List Price</u>
SAVOY	120V	13"W x 17"D x 22"H	10"W x 91/2"D	45 lbs	\$1731.00
	1750W 14 Amps		Surface options (please specify) - grooved top/bottom - grooved top/smooth bottom - smooth top/bottom		
PANINI	208/240V 1PH, 3000W	17"W x 17"D x 22"H	14"W x 91/2"D	60 lbs	\$2056.00
	12/14 Amps		Surface option	<u>ıs</u>	
PANINI/1	120V 1750W		(please specify)grooved top/bottogrooved top/smoo		



MAJESTIC	208/240V	24"W x 17"D x 22"H	21"W x 9¹/2"D	90 lbs	\$2811.00
	1PH, 4000W 16/18 Amps		Surface options		

(please specify) grooved top/bottom - smooth top/bottom

- smooth top/bottom

- grooved top/smooth bottom

- grooved left top/smooth right top with smooth bottom



DIABLO 208/240V 33"W x 17"D x 22"H 14"W x 91/2"D

1PH, 6500W 24/27 Amps

each plate

155 lbs \$3792.00

Surface options

(please specify)

- grooved top and bottom plates

- smooth top and bottom plates

- smooth right top and bottom/ grooved left top and bottom

- smooth bottom/ grooved tops



17"W x 25"D x 33"H 14"W x 14"D 135 lbs 208/240V PANINI XL \$2631.00

1PH, 3600W

13/15 Amps

14 Amps

(including 4" legs)

Surface options (please specify)

PANINI XL/1 120V 1750W - grooved top/bottom

- grooved top/smooth bottom

- smooth top/bottom

15 Amps

* Mechanical timer option available / all models * * Electronic timer (Except Savoy)

* * * 2 timers required for Majestic and Diablo

* * * Panini Grill Cleaning Brush

each \$155.00 each \$434.00

\$45.00





*All accessory pricing is based on being ordered with equipment

effective JANUARY 1, 2024

COMMERCIAL COUNTERTOP ELECTRIC EQUIPMENT

PANINI PREMIUM

- ☐ Enameled cast iron plates for easy cleaning
- ☐ Reaches temperature in 8.5 minutes instead of 15-30 minutes
- ☐ Unique 2 in 1 selector switch permits use as a panini press or as a griddle
- ☐ Programmable electronic timer

<u>Model</u>	<u>Electric</u>	<u>Dimensions</u>	Work Surface	<u>Ship</u> Weight	<u>List Price</u>
Panini Premium/1	120V, 1PH,	16"Wx19"Dx22"H	14"Wx91/2"D	73 lbs	\$2337.00
Panini Premium	1.7KW, 15 Amps 208/240V, 1PH, 3KW,	Surface optio (please specify)		rooved top/botto rooved top/smoo	
Diablo Premium	12/14 Amps 208/240V, 1PH, 6.5KW,	32"Wx19'Dx22"H	14"W x 91/2"D each plate	155 lbs	\$4171.00
	24/27 Amps	Surface optio (please specify)	- gr - gr	rooved top/botto rooved top/smoor rooved left top a ottom/grooved ri	oth bottom and

PANINI VITROCERAMIC

- ☐ Heavy duty and Easy-to-Clean vitroceramic cooking plates available with ribbed top and smooth bottom or smooth top/bottom
- ☐ Rapid cooking with combined radiant and contact heat

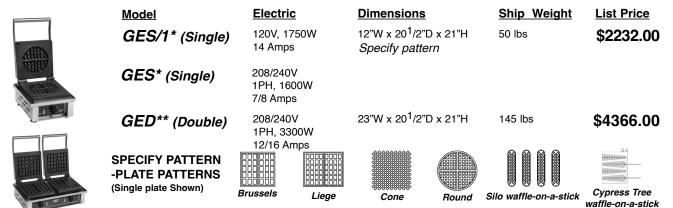
smooth bottom

☐ Programmable electronic timer

•	<u>Model</u>	<u>Electric</u>	<u>Dimensions</u>	Work Surface	<u>Ship</u> Weight	<u>List Price</u>
	PANINI VG	208/240V 1PH, 3.0KW 12/14 AMPS	12'W x 22"D x 24"H	13 ¹ / ₄ "w x 12"D	50 lbs	\$2702.00
	PANINI VG/1	120V 1PH, 1.75KW 14 Amps	12'W x 22"D x 24"H	13 ¹ / ₄ "w x 12"D	50 lbs	\$2702.00
	DIABLO VG	208/240V 1PH, 6.0KW 22/25 Amps	25 ¹ / ₂ "W x 22"D x 24"H	13 ¹ / ₄ "w x 12"D each plate	68 lbs	\$3956.00

ELECTRIC WAFFLE BAKERS

- \Box Fine grain cast iron plates for baking to perfection \Box Each heating zone is independently controlled up to 570°F
- ☐ Heavy duty top plate assures even rising ☐ Wraparound removable stainless steel drip tray for easy cleaning



^{*} Timer option available each \$155.00

^{* * 2} timers required for model GED







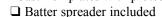
*All accessory pricing is based on being ordered with equipment

effective JANUARY 1, 2024

COMMERCIAL COUNTERTOP ELECTRIC EQUIPMENT

CREPE MACHINES

□ 350FE compact "space saver" model in 120V □ Cast iron plates with protective ceramic finish

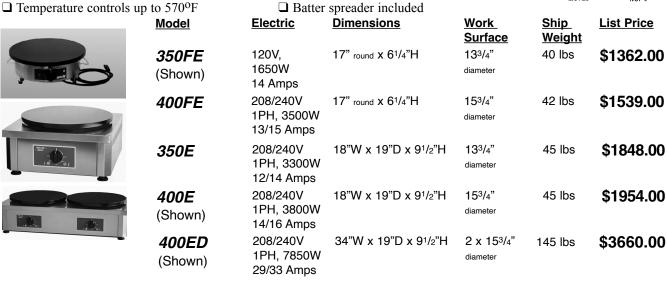














*CK3	12 lbs	151/2"W x 61/4"D x 31/2"H	\$646.00

Freestanding crepe kit (all models) includes:

- all stainless steel casing
- wooden batter spreader
- spatula and water vat - scraper
- oil spreader assembly

\$61.00 *Stainless Steel batter spreader (optional)

TOPPINGS WARMER AND CHILLED BATTER HOLDER



<i></i>	7/1D U	IIIEEE <i>D D</i> AII			/ E
<u>Model</u>	<u>Electric</u>	<u>Dimensions</u>	Capacity	<u>Ship</u> Weight	<u>List Price</u>
WI-1	120V, 180W 1.5 Amps	81/2"W x 17"D x 10"H	1 Container	12 lbs	\$670.00
WI-2	120V, 360W 3 Amps	8 ¹ / ₂ "W x 17"D x 10"H	2 Containers	15 lbs	\$1311.00
WI-1DI	120V, 170W 1.5 Amps	8 ³ / ₄ "W x 6 ³ / ₄ "D x 8 ¹ / ₂ "H (cut out: 7 ¹ / ₂ "W x 5 ¹ / ₂ "D)	1 Container	10 lbs	\$670.00
CI-1	N/A	Ext:15 ¹ / ₂ "W x 8"D x 10"H Int:10"W x 4"D x 5"H	1 Container	10 lbs	\$589.00
Extra Insert		IIII. 10 W X 4 D X 5 П			\$489.00

CREPE AND WAFFLE CART



	• • • • • •			
<u>Model</u>	<u>Electric</u>	<u>Dimensions</u>	Ship Weight	List Price
MC-04	120V, 500W 4 Amps (Lighted model)	39.4"W x 23.6"D x 32.5"H	190 lbs	\$2989.00
Side Shelves	s (2)	12.2"W x 23.6"D	15 lbs	\$281.00
Lighted Fron	t Panel	(Special Order)		\$472.00





*All accessory pricing is based on being ordered with equipment effective JANUARY 1, 2024

COMMERCIAL COUNTERTOP ELECTRIC EQUIPMENT

CONVEYOR OVENS AND TOASTERS

☐ Quarts infared heat ☐ Adjustable conveyor speed ☐ 12" wide conveyor belt







<u>Model</u>	<u>Electric</u>	<u>Dimensions</u>	Slices/Hour	<u>Ship</u> <u>Weight</u>	<u>List Price</u>
CT540	208/240V 1PH, 3400W 12/14 Amps	18"W x 21"D x 14"H (Add 13" to depth for rear unload)	540	55 lbs	\$2911.00



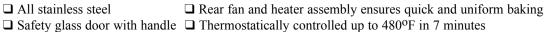
CT3000 208/240V 281/2"W x 191/2"D x 540 55 lbs \$3786.00

1PH, 4200W 151/4"H (Add 3" depth 15/17 Amps for control panel)



* add SSD2 bake tray for FC-33/34 SERIES **\$56.00**

COUNTERTOP CONVECTION OVENS





	<u>Model</u>	<u>Electric</u>	<u>Dimensions</u>	<u>Capacity</u>	<u>Ship</u> Weight	List Price
	FC280	208/240V 1PH, 2000W 7/9 Amps	18½"W x 22"D x 14"H	2 wire racks up to 4 cookie trays	44 lbs	\$1352.00
	FC280/1	120V 1700W 15 Amps	* add SSD4	bake trays for F	C-280 SER	IES \$45.00
	FC280V	208/240V 1PH, 2000W 7/9 Amps	14¹/2"W x 21¹/8"D x 19¹/2"H	Up to 5 trays (Equipped w/drip pan	44 lbs	\$1673.00
• •	FC280V/1	120V 1700W 15 Amps	and (3) bake trays) * add SSD3 bake trays for FC-280V SERIES \$73.00			
	FC-33	208/240V 1PH, 3000W 13/15 Amps	22"W x 18 ⁵ / ₈ "D x 14"H	3 wire racks up to 4 cookie trays	45 lbs	\$1927.00
	FC-33/1	120V 1700W 15 Amps		ES has all the featu ents overhead	res of FC-34	with two quartz
	FC-34	208/240V 1PH, 3000W 13/15 Amps	22"W x 18 ⁵ / ₈ "D x 14"H	3 wire racks up to 4 cookie trays	45 lbs	\$1853.00
	FC-34/1	120V 1700W				

15 Amps



W.D.COLLEDGE CO.LTD
MANUFACTURES REPRESENTATIVE

*All accessory pricing is based on being ordered with equipment


effective JANUARY 1, 2024

COMMERCIAL COUNTERTOP ELECTRIC EQUIPMENT

HALF SIZE CONVECTION OVENS



- ☐ FC-60G model features convection with overhead infrared quartz broiling elements
- ☐ FC-60QC has all features of FC-60G plus bottom heating element
- ☐ Thermostatic control up to 570°F
- ☐ Rear fan and heater assembly ensures quick and uniform baking
- ☐ Double glass removable door for perfect insulation and easy cleaning
- ☐ Equipped with (4) wire shelves



FULL SIZE CONVECTION OVENS





- ☐ Both models accommodate (4) full size sheet pans (not included)
- ☐ FC-100G model features infrared quartz broiling elements
- ☐ Reversing turbine fan for quick and uniform baking
- ☐ Thermostatic temperature control up to 570°F
- ☐ Double glass removable door
- ☐ Manual steam with push button operation
- ☐ Equipped with (4) wire shelves

	Model FC-100	208/240V 1PH, 6000W 25/29 Amps 208/240V 3PH, 6000W 15/18 Amps	Exterior Dimensions 311/2"W x 30"D x 221/2"H (add 4" for legs)	Interior Shelf Size (4) 26"W x 181/2"D	Ship Weight 195 lbs	<u>List Price</u> \$5632.00
	FC-100G	208/240V 1PH, 6000W 25/29 Amps 208/240V 3PH, 6000W 15/18 Amps	31 ¹ / ₂ "W x 30"D x 22 ¹ / ₂ "H (add 4" for legs)	(4) 26"W x 18 ¹ / ₂ "D	195 lbs	\$6871.00
	* WR	extra wire she (fit models FC	elves C-100 and FC-100G)		ead	ch \$101.00
	EP-800	208/240V 1PH, 1400W 6/7 Amps * includes (8)		(8) 23 ⁵ / ₈ "W x 15 ³ / ₄ "D	210 lbs	\$3936.00





*All accessory pricing is based on being ordered with equipment effective JANUARY 1, 2024

COMMERCIAL COUNTERTOP ELECTRIC EQUIPMENT

FINISHING OVENS





- ☐ Infra-red quartz or vitroceramic heating elements
- ☐ Full or partial power with infinite power setting
- ☐ Adjustable or fixed tops
- ☐ Free-standing or wall mounted
- ☐ Instant On feature for VC, VCE and VCH models
- □ VCE model includes digital controls and 30% stand by power feature
- ☐ Not to be installed over high heat or open flame without insulated shelf Consult Factory

Model	<u>Electric</u>	<u>Dimensions</u>	Work Surface	Ship Weight	<u>List Price</u>
SEM-60Q movable top	208/240V 1PH, 2800W 12/14 Amps	24"W x 20 ¹ / _{2"} "D x 27"H (includes 4" legs)	24"W x 15"D	180 lbs	\$5160.00
SEM-60VC moveable top	208/240V 1PH, 3000W 13/15 Amps	24"W x 201/2"D x 27"H (includes 4" legs)	24"W x 15"D	190 lbs	\$6512.00
SEM-60VCE moveable top	208/240V 1PH, 3000W 13/15 Amps	24"W x 201/2"D x 27"H (includes 4" legs)	24"W x 15"D	190 lbs	\$6734.00
SEM-80Q movable top	208/240V 1PH, 3900W 17/19 Amps 208/240V 3PH, 3900W 16/18 Amps	32"W x 201/2""D x 27"H (includes 4" legs)	32"W x 15"D	195 lbs	\$7127.00
SEM-80VC movable top	208/240V 1PH, 4500W 19/22 Amps 208/240V 3PH, 4500W 18/20 Amps	32"W x 20 ¹ / _{2"} "D x 27"H (includes 4" legs)	32"W x 15"D	205 lbs	\$8323.00
SEM-80VCH movable top	208/240V 1PH, 7500W 28/32 AMPS 208/240V 3PH, 7500W 18/20 AMPS	32"W x 20 ¹ / _{2"} "D x 27"H (includes 4" legs)	32"W x 15"D	205 lbs	\$8606.00
SEF-80Q fixed top with adjustable shelf	208/240V 3PH, 5000W 13/15 Amps	32"W x 20 ¹ / _{2"} "D x 24"H (includes 4" legs)	32"W x 14"D	170 lbs	\$3786.00
* Accessories					
	Wall Kit for 60			10 lbs	\$367.00
• SM-2 \	Wall Kit for 80	Series		15 lbs	\$419.00



effective JANUARY 1, 2024

*All accessory pricing is based on being ordered with equipment

COMMERCIAL COUNTERTOP ELECTRIC EQUIPMENT

TOASTERS OVENS





- ☐ One or two shelf snack toasters feature top and bottom infra-red heat
- ☐ Ideal for fast cheese melting and warming
- ☐ Models BAR 106 and BAR 206 equipped with rack mounted door with handle

	· · · · ·
0	

<u>Model</u>	<u>Electric</u>	<u>Dimensions</u>	Work Surface	<u>Ship</u> Weight	<u>List Price</u>
BAR 100/1	120V 1700W	18"W x111/2"D x 121/2"H	13 ³ / ₄ "x9 ³ / ₄ "	24 lbs	\$1067.00
BAR100	14 Amps 208/240V, 1F 2000W, 7/9 A	<i>'</i>			
BAR 200/1	120V 1700W 14 Amps	18"W x11 ¹ / ₂ "D x 17"H	(2)13 ³ / ₄ "x9 ³ / ₄ "	28 lbs	\$1516.00
BAD200	000/040\/	S			



BAR 200/1	120V 1700W	18"W x11 ¹ / ₂ "D x 17"H	(2)13 ³ / ₄ "x9 ³ / ₄ " 28 lbs	\$1516.00
BAR 200	14 Amps 208/240V, 1F 3000W, 11/13	,		



BAR 106	120V 1100W 10 Amps	18"W x11 ¹ / ₂ "D x 12 ¹ / ₂ "H plus 4" for handle	13 ³ / ₄ "x9 ³ / ₄ "	25 lbs	\$1135.00



BAR 206	120V 1650W 14 Amps	18"W x111/2"D x 17"H plus 4" for handle	(2)13 ³ / ₄ "x9 ³ / ₄ " 30 lbs	\$1662.00



TS 127 208/240V 251/2"W x14"D x 131/2"H 20"x13"D 40 lbs \$1988.0 1PH, 3000W plus 4" for handle 11/13 Amps	TS 127			20"x13"D	40 lbs	\$1988.0
---	--------	--	--	----------	--------	----------



TS 327	208/240V 1PH, 4800W 18/20 Amps	25 ¹ / ₂ "W x14"D x 19"H plus 4" for handle	(2) 20"x13"D 50 lbs	\$2488.00

PS-1 Removable rack handle (BAR100/BAR200 series) \$36.00





*All accessory pricing is based on being ordered with equipment

effective JANUARY 1, 2024

COMMERCIAL COUNTERTOP ELECTRIC EQUIPMENT

COUNTERTOP ELECTRIC

- ☐ Easy to disassemble for cleaning
- ☐ Fast heat rise thermostatically controlled up to 390° F
- ☐ Stainless steel construction: night cover to keep the fryers clean



Ship Weight

20 lbs

25 lbs

Capacity

10 lbs oil

1 basket

15 lbs oil

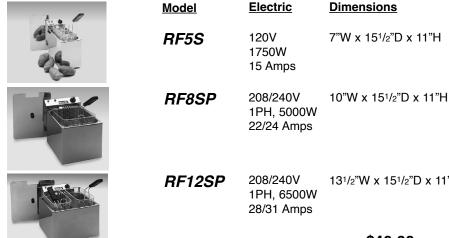
1 basket



List Price

\$848.00

\$1421.00



131/2"W x 151/2"D x 11"H 25 lbs oil 30 lbs \$1716.00 1 or 2 baskets (please specify)

Extra baskets: - RF5S or RF12SP/small - \$40.00; RF8SP - \$68.00; RF12SP/large - \$130.00

COUNTERTOP ELECTRIC GRIDDLES AND PLANCHAS

- ☐ PSE models smooth cast iron work surface ☐ PSS models - brushed steel work surface
- ☐ PSSE models enameled steel work surface
- □ PCC models chrome coated steel work surface with satin finish ☐ PSI models - stainless steel work surface



(PSSE 400 shown)

<u>Model</u>	Electric	<u>Dimensions</u>	Work Surface	Ship Weight	List Price
PSS-400/1 PSSE-400/1 PCC-400/1	120V 1000W 9 Amps	16"W x 19"D x 9"H	15"W x 141/2"D	50 lbs	\$1532.00 \$1685.00 \$2033.00
PSS-400 PSSE-400 PCC-400	208/240V 1PH, 2000W 8/9 Amps				\$1532.00 \$1685.00 \$2033.00
PSE-600/1 PSS-600/1 PSSE-600/1 PSI-600/1	120V 1750W 15 Amps	24"W x 19°D x 9"H	23"W x 14 ¹ / ₂ "D	70 lbs	\$2170.00 \$2170.00 \$2410.00 \$2371.00
PSE-600	208/240\/				\$2170.00





(PSS 900 shown)

P3E-000	208/240V	φ 2 170.00
PSS-600	1PH, 4000W	\$2170.00
PSSE-600	15/17 Amps	\$2410.00
PSI-600		\$2371.00

PSS-900 208/240V 351/2W" x 19"D x 9"H 35"W x 15"D 145 lbs \$2808.00 1PH, 6000W

22/25 Amps







W.D.COLLEDGE CO.LTD
MANUFACTURERS REPRESENTATIVE

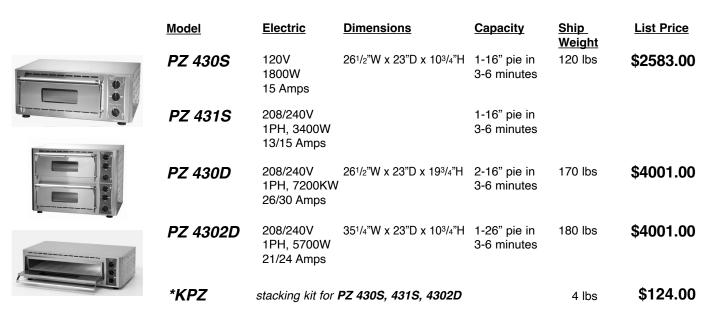
effective JANUARY 1, 2024

*All accessory pricing is based on being ordered with equipment

COMMERCIAL COUNTERTOP ELECTRIC EQUIPMENT

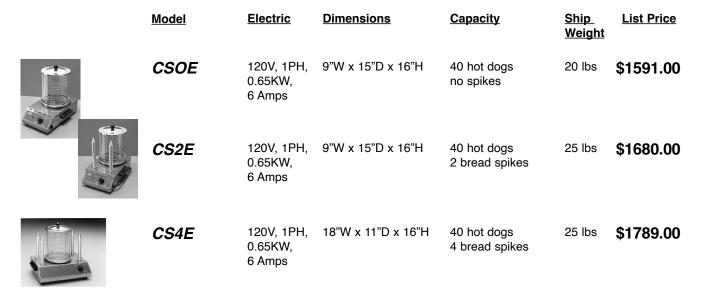
BRICK PIZZA OVENS

- ☐ Fire stone for authentic taste
- □ 3-6 minutes cook times
- ☐ Infra-red heat thermostatically controlled up to 660°F
- ☐ Second thermostat regulates deck temperature
- ☐ 15 minute timer with continuous mode



HOT DOG MACHINE

- ☐ Four toasting spikes for torpedo rolls
- ☐ Thermostatically contolled heating element
- ☐ Stainless steel base construction
- ☐ Toast rolls from the inside











*All accessory pricing is based on being ordered with equipment effective JANUARY 1, 2024

COMMERCIAL COUNTERTOP ELECTRIC EQUIPMENT

SMOKERS

- ☐ Portable and easy to operate
- ☐ Ideal for fish, meats, poultry and cheeses
- ☐ Includes cover, timer and oak sawdust

,	<u>Model</u>	<u>Electric</u>	<u>Dimensions</u>	<u>Capacity</u>	<u>Ship</u> Weight	<u>List Price</u>
	FM-2	120V 500W 4 Amps	16"W x 28"D x 8"H	24"x15" x31/2"	40 lbs	\$2129.00
	FM-3	120V 500W 4 Amps	16"W x 39 ¹ / ₂ "D x 8"H	38"x15"x3 ¹ / ₂ "	45 lbs	\$2975.00
-	FM-4	120V 500W 4 Amps	16"W x 28"D x 12"H	24"x15" x7 ¹ / ₂ " (2)	45 lbs	\$3045.00

ROTISSERIES & WARMERS

- ☐ Water bath/drip pan ensures smokeless operation and easy cleaning
- ☐ Infrared quartz elements for crisp and juicy roasting
- ☐ Tinted safety glass and interior lights
- ☐ Roasting baskets available

	<u>Model</u>	<u>Electric</u>	Roast/Warm	<u>Dimensions</u>	<u>Ship</u> Weight	<u>List Price</u>
	RBE-8	208/240V 3PH, 4400W 11/13 Amps	6-8 / 10 birds 2 spits	32"W x 14"D x 38"H (includes 4" legs)	180 lbs	\$6711.00
	RBE-8/1	208/240V 1PH, 4400W 18/21 Amps				
	RBE-12	208/240V 3PH, 6600W 18/20 Amps	9-12 / 12 birds 3 spits	32"W x 14"D x 38"H (includes 4" legs)	190 lbs	\$7671.00
į.	RBE-12/1	208/240V 1PH, 6600W 28/32 Amps				



*Accessories for RBE, 8, 12 models:

- s/s roasting basket for fish, ribs, parts	\$550.00
- s/s extra spit	\$103.00



effective JANUARY 1, 2024

*All accessory pricing is based on being ordered with equipment

COMMERCIAL COUNTERTOP ELECTRIC EQUIPMENT

ROTISSERIES & WARMERS



☐ Water bath/drip pan ensures smokeless operation and easy cleaning ☐ Tinted safety glass and interior lights ☐ Infrared quartz elements for crisp and juicy roasting ☐ Roasting baskets available



<u>Model</u>	<u>Electric</u>	Roast/Warm	<u>Dimensions</u>	<u>Ship</u> Weight	<u>List Price</u>
RBE-25	208/240V 3PH, 9500W 25/29 Amps	16-25 birds 5 basket carousel	34"W x 24"D x 33"H (add 6" for legs)		
RE-2	208/240V 1PH, 2500W 10/12 Amps	20-40 birds warming cabinet	34"W x 24"D x 42"H (includes 6" casters)	235 lbs	\$7337.00

Accessories for RBE-25 model:

- lamb spit	\$730.00
- set of 5 double spits	\$910.00
- basket	\$129.00

GYRO GRILLS

- ☐ Electrically powered grills available in 3 sizes
- ☐ Independent heating elements with ceramic stones
- ☐ Locking spit mechanism for convenient meat handling





☐ Grease pan with removable drip tray for easy cleaning







<u>Model</u>	<u>Electric</u>	<u>Dimensions</u>	Capacity	<u>Ship</u> Weight	<u>List Price</u>
GR 40E	208/240 V 1 PH, 3600W 15/18 Amps	23"W x 26"D x 28"H	33 lbs	115 lbs	\$3903.00
GR 60E	208/240 V 3 PH, 4800W 12/14 Amps	23"W x 26"D x 35"H (add 4" for legs)	55 lbs	125 lbs	\$4996.00
GR 80E	208/240 V 3 PH, 6000W 15/17 Amps	23"W x 26"D x 42"H (add 4" for legs)	88 lbs	135 lbs	\$4453.00

☐ Stainless steel construction

*Accessories:

meat shovels/s bottom splash extensions/s side heat deflectors	\$230.00 \$156.00 \$287.00	- extra spit (GR 40E) - extra spit (GR 60E) - extra spit (GR 80E)	\$348.00 \$396.00 \$441.00
- glass doors	\$786.00	 kebob skewer holder 	\$930.00

^{*} NOTE: Glass doors and s/s side heat deflectors cannot be used together

EGG COOKER

☐ Easy to disassemble for cleaning ☐ Thermostatically controlled ☐ Six (6) egg holders included



<u>Model</u>	<u>Electric</u>	<u>Dimensions</u>	<u>Work</u> Surface	<u>Ship</u> Weight	<u>List Price</u>
<i>CO6</i>	120V 1750W	14 ¹ / ₂ "W x 15 ¹ / ₂ "D x 9"H	10 eggs 6 holders i	20 lbs ncluded	\$1221.00
	15 Amps		- extra hole	der	\$64.00





*All accessory pricing is based on being ordered with equipment

effective JANUARY 1, 2024

COMMERCIAL COUNTERTOP ELECTRIC EQUIPMENT

Full Size Warming Displays TURBO-HEATED DISPLAY CASE





☐ Ventilated firestone heating system: 68°F-194°F ☐ Precise control of temperature with electronic thermostat

☐ Humidity control and LED lighting system ☐ Stainless steel or black exterior

5/6 Amps

Ш	
į,	The state of the s

<u>Model</u>	<u>Electric</u>	Outside Dimensions	<u>Capacity</u>	<u>Ship</u> Weight	List Price
PANORAMA WD780S-2/1 WD780B-2/1	120V, 1750W 15 Amps	30 ¹ / ₂ "L x 19 ³ / ₈ "D x 18 ³ / ₄ "H	4 half size or (2) full size sheet pans	140 lbs	\$2851.00
WD780S-2 WD780B-2	208/240V 1PH,1200	<i>'</i>			



VITRINA

WD780S-3/1 WD780B-3/1	120V, 1750W 15 Amps	30 ¹ / ₂ "L x 19 ³ / ₈ "D x 25 ¹ / ₄ "H	6 half size or (3) full size sheet pans	150 lbs	\$3388.00
WD780S-3 WD780B-3	208/240V 1PH,1800 8/9 Amps)W			

*Accessories:

- extra shelf (each) **\$256.00** \$294.00 - slanted shelf holder with front stop (per set)

Full Size Self-Service Warming Display



- ☐ Ventilated firestone heating system: 68°F-194°F
- ☐ Humidity control and LED lighting system
- ☐ Hinged glass doors open to angle of 180° on server side
- ☐ Hinged horizontal self-service doors (2) on customer side
- ☐ Black exterior
- ☐ Precise control of temperature with electronic thermostat



**shown with optional slanted shelves and front stop

<u>Model</u>	Electric	Outside Dimensions	<u>Capacity</u>	<u>Ship</u> Weight	<u>List Price</u>
WD780B-2/1-SS	120V, 1750W 15 Amps	30 ¹ / ₂ "L x 19 ³ / ₈ "D x 18 ³ / ₄ "H	4 half size or (2) full size sheet pans	140 lbs	\$3105.00



*Operator view **shown with optional slanted shelves and front stop

*Accessories:

- extra shelf (each) **\$256.00** \$294.00 - slanted shelf holder with front stop (per set)



W.D.COLLEDGE CO.LTD
MANUFACTURERS REPRESENTATIVE

*All accessory pricing is based on being ordered with equipment

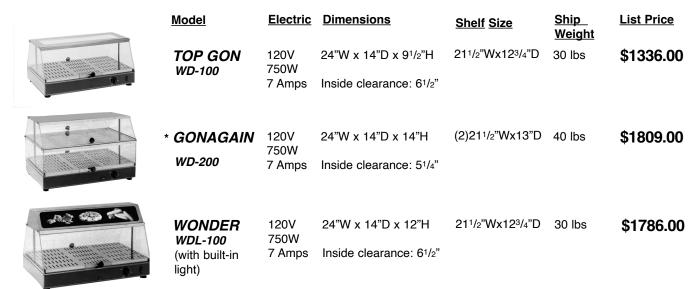
effective JANUARY 1, 2024

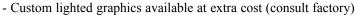
COMMERCIAL COUNTERTOP ELECTRIC EQUIPMENT

COUNTERTOP WARMING DISPLAYS

- ☐ Stainless steel construction with temperature resistant plexiglass
- ☐ Temperature up to 225°F
- ☐ Dual service from front and back with lift up doors
- ☐ Equipped with water pan for humidity and a removable bottom crumb tray










- Custom lighted graphics available at extra cost (consult factory)

AMBIENT and CHILLED DISPLAY CASES

- ☐ Fully enclosed pass thru design
- ☐ Tempered glass shelves, doors, tops; (TE58C/TE87C is plexiglass)
- ☐ MDF laminated base with aluminum column material

TE58C TE87C



	<u>iviodei</u>	Dimensio
	TP353	14"W x 14 Shelf clea
TP353	TN583	231/8"W x Shelf clea
	TE58C	231/8"W x
	TE87C	34 ¹ / ₄ "W x
TN583	TN23	Extra Chill TE58C/TE

Mo	<u>del</u>	<u>Dimensions</u>	<u>Capacity</u>	<u>Ship</u> Weight	List Price
TP	2353	14"W x 14"D x 20 ³ / ₄ "H Shelf clearance: 6"	•(3) Glass Shelves •(2) Vertical Doors	45 lbs	\$1050.00
<i>T</i> /\	1583	23 ¹ / ₈ "W x 14"D x 20 ³ / ₄ "H Shelf clearance: 6"	•(3) Glass Shelves •(6) Horizontal Doors	50 lbs	\$1400.00
TE	58C	23 ¹ /8"W x 14"D x 7 ⁷ /8"H	•Center Top Hinge •Eutectic Chill Plate	25 lbs	\$1728.00
TE	87C	34 ¹ / ₄ "W x 20 ⁵ / ₈ "D x 9 ³ / ₄ "H	•Center Top Hinge •Eutectic Chill Plate	50 lbs	\$3441.00
T٨	123	Extra Chill Plate for		4 lbs	\$116.00